♦ Features

- > 0.36W and 0.2W coil are available.
- > Switching capacity relay for high density.
- > Standard PC layout
- > SPNO configuration.
- > Sealed type available.

◆ Coil Data [at 23°C]



> Standard Type

Rated	Coil Resistance	Rated Current	Pick up	Drop out	Max	Power consumption	
voltage	±10%	±10%	Voltage	Voltage	continuous	At rated	
(V)	(Ω)	(mA)	(Max)	(Min)	Voltage	Voltage	
5	69.4	72					
6	100	60			1600/ M		
9	225	40	75% of rated voltage	75% of rated 5%	5% of rated	160% Max	Ammor 0.26W
12	400	30		voltage voltage	of Rated voltage	Approx.0.36W	
18	900	20					
24	1600	15					

High sensitivity Type

Rated	Coil Resistance	Rated Current	Pick up	Drop out	Max	Power consumption
voltage	±10%	±10%	Voltage	Voltage	continuous	At rated
(V)	(Ω)	(mA)	(Max)	(Min)	Voltage	Voltage
5	125	40				
6	180	33.3			1700/ Mar	
9	405	22.5	75% of rated voltage	5% of rated	170% Max of Rated	Approx.0.2W
12	720	16.7		voltage	voltage	Approx.0.2 w
18	1620	11.1			voitage	
24	2880	8.6				

◆ Contact Rating

ТҮРЕ	Contact rating (Res. Load)	
1A (SPNO)	3A 250VAC, 3A 30VDC	
1A (SPNO)	5A 250VAC, 5A 30VDC , 10A 125VAC, TV-3 125VAC	

S21 RELAY

SHORI -

◆ Type List

Terminal style	Contact form	Туре	Designation(provided with)
PCB terminal	1A (SPNO)	Standard type	S21-12-1AS
	1A (SPNO)	High sensitivity	S21-12B-1AS

◆ Ordering information

S21 - 12 B - 1A S 1 2 3 4 5

1. S21 -- Basic series designation

2. 12 -- Coil Voltage (5VDC~24VDC)

3. Blank -- Standard type

B -- High sensitivity.

4. 1A -- Form A, normally open (SPNO),

5. Blank -- Sealed type

S -- Sealed type washable

♦ Specification

Contact material	Silver Alloy		
Contact resistance	100 mΩ Max		
Operate time	10 ms Max		
Release time	10 ms Max		
Insulation resistance	1000 MΩ (at 500VDC)		
Dialogtuja etuoneth	Between open contact : AC 750V ,50/60Hz 1 min.		
Dielectric strength	Between contact and coil : AC 4000V, 50/60Hz 1 min.		
Vibration resistance	Operating extremes	10~50Hz, amplitude 1.0 mm	
violation resistance	Damage limits	10~50Hz, amplitude 1.0 mm	
Shock resistance	Functional	10G	
SHOCK resistance	Destructive	100G	
	Mechanical	5,000,000 operations	
Life expectancy	Mechanical	(frequency 18,000 operations/hr)	
Life expectancy	Electrical	100,000 operations	
	Electrical	(frequency 900 operations/hr)	
Ambient temperature	-40°C to 70°C		
Weight	Approx.4g		

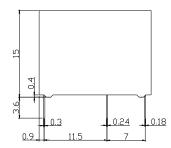
◆ Safety Approval

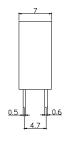
Certified	UL/CUL	VDE
File No.	E188091	

◆Safety Approval Rating

	UL/CUL
1A (SPNO)	3A 250VAC, 3A 30VDC
1A (SPNO)	5A 250VAC, 5A 30VDC , 10A 125VAC, TV-3 125VAC

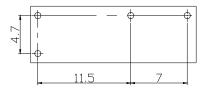
♦Outline Dimensions





♦ Wiring Diagram

> BOTTOM VIEW



◆ PC BOARD LAYOUT

➢ BOTTOM VIEW

